










Tangaroa Blue Foundation

Heidi Taylor

heidi@tangaroablue.org

Australian Marine Debris Initiative



AMDI Objectives

- To remove marine debris from the coastline;
- To collect scientific, consistent data on the types and amounts of marine debris being found;
- To track to the source where possible;
- To work with all stakeholders to find solutions to stop marine debris.
- Education and awareness programs







2,236 coastal and river locations around Australia







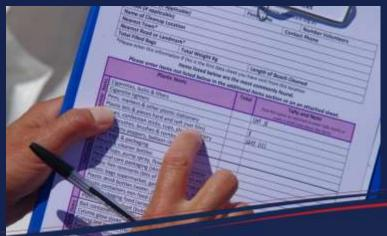


7.9 million items – 79,387 volunteers & partners







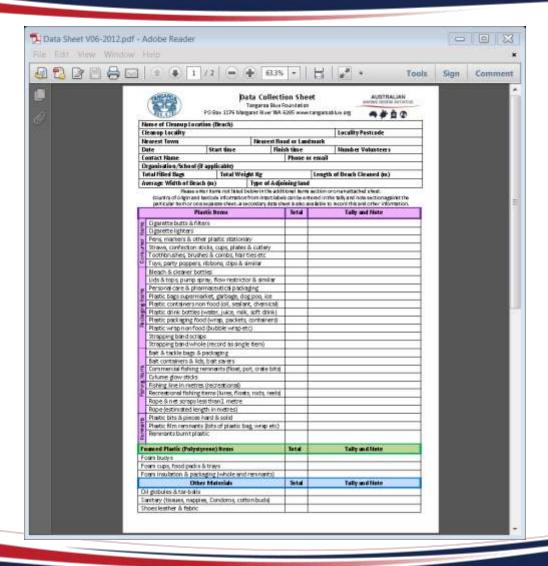








Data Collection



Data Collection Sheet


- 1. Effort v's Amount
- 2. What is the material made of?
 - 1. Plastics
 - 2. Foam
 - 3. Other
 - 4. Glass
 - Metal
 - 6. Cloth
 - Rubber
 - 8. Wood
 - 9. Additional Items







Data Collection



Data Collection Sheet

2. What is the item called?

3. Tally and Note section

4. Questions at the bottom









Plastic Consumer Items	Total	Notes
Ogarette butts & filters		
Ogarette lighters		
Pens, markers & other plastic stationary		
Straws, confection sticks, cups, plates & cutlery		
Toothbrushes, brushes & combs, hair ties etc		
Toys, party poppers, ribbons, clips & similar		
Additional items		

Plastic Consumer Items	Total	Notes
Cigarette butts & filters		
Ogarette lighters		
Pens, markers & other plastic stationary		
Straws, confection sticks, cups, plates & cutlery		
Toothbrushes, brushes & combs, hair ties etc		
Toys, party poppers, ribbons, clips & similar		
Additional items	Total	Notes
Childcare items		
Drug paraphemalia		
Fibreglass fragments		
Plastic ceremonial & festive (wreaths, flowers)		
Plastic first aid materials & equipment (band aids)		
Plastic furniture outdoor & camping		
Plastic gardening items, implements & fittings		
Plastic housewares, tablewares, house fittings		
Recreation & outdoor equipment		









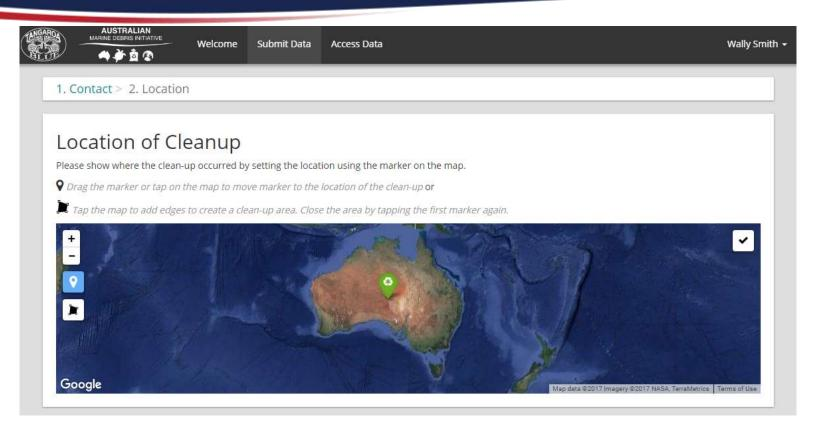
The new version of the AMDI Database will be going live later in May.

You will need to register as a new user when you first access the new version.







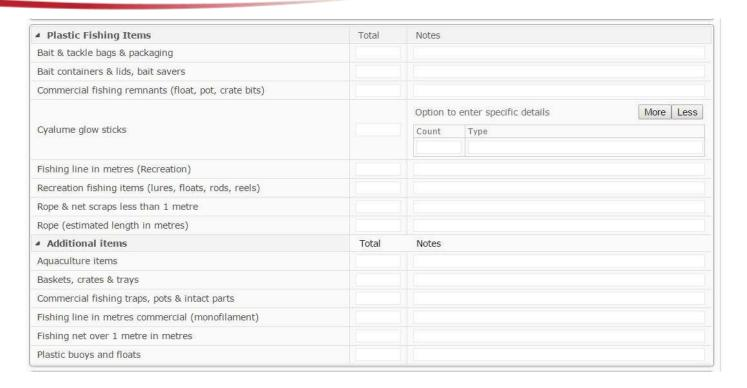


An interactive map for positioning the location of your clean-up site. You have the option of choosing a pre-existing site, drawing a polygon around your site or simply placing the locator at the position of your site.










Entry of items will take place by first selecting an item category (e.g. Plastic fishing items) from a drop down list which has the categories in the same order as on the paper data sheet and in the ID manual, then selecting the required item from a drop down list of items for that category.







Marine Debris Identification Manual



- How To Sections
- 2. All categories shown with photos and examples
- 3. To find an item, check the Marine Debris Identification manual Find function (ctrl F) to search for the item.
- 4. There will be a Quick Guide produced to help with using the new version and this will be accessible on the website.
- 5. A comprehensive user manual will also be available a little later in the year.











The following preparations are suggested especially for users who submit cleanup data regularly:

- Download or check you have the latest version of the Marine Debris ID manual when you first use the new version of the database (we will be updating this prior to the new version going live)
- When entering data on a hard copy data sheet, find the correct item names for additional items before you commence your data entry session
- When you first use the new version, before entering any data, navigate through the data submission pages and experiment with the locator map to become familiar with the new database environment







- Please always keep your hardcopy data sheets or other data collection formats at least until you have confirmed that your data is successfully in the database
- We recommend you avoid entering large numbers of data sheets at a time especially while adjusting to the new version
- Please contact us if you have any difficulties using the new version or if you think something is not working as it should as there is always the possibility of teething problems







Recording foreign brands and barcodes

Water bottles

Nongfu Spring

- Various sizes from 600 ml 1.5 l
- Characteristic lid
- Barcode starts with "692"





Blue China

- · Characteristic lid
- · Chinese writing only on the lable and lid
- · Barcode starts with "693"















AMDI assists NAQS & Border Force catching illegal fishing vessels







Thanks for your time today! Does anyone have any questions?







